Step by Step Guide To Build Your Teardrop Trailer: A Comprehensive Guide

Teardrop trailers are a popular choice for campers and adventurers who want a lightweight and easy-to-tow trailer. They're also a great option for those who want to build their own camper. This comprehensive guide will provide you with everything you need to know to build your own teardrop trailer, from choosing the right materials to assembling the final product.

Chapter 1: Choosing the Right Materials

The first step in building your teardrop trailer is to choose the right materials. The most important factor to consider is the weight of the materials. You want to use materials that are lightweight and strong, so that your trailer is easy to tow. Some good options for materials include:



Building Teardrop Trailer: Step By Step Guide To Build Your Teardrop Trailer by Lynne Barr

★ ★ ★ ★ ★ 4.8 out of 5 Language : English : 1251 KB File size Text-to-Speech : Enabled Screen Reader : Supported Enhanced typesetting: Enabled Print length : 9 pages Lending : Enabled Paperback : 45 pages Item Weight : 4.2 ounces

Dimensions : 6 x 0.11 x 9 inches



Aluminum

Fiberglass

Wood

In addition to the weight of the materials, you also need to consider their durability. You want to use materials that will withstand the elements and last for many years. Some good options for durable materials include:

Stainless steel

Marine-grade aluminum

Pressure-treated wood

Chapter 2: Building the Frame

The frame is the foundation of your teardrop trailer. It's important to build a strong and durable frame that will support the weight of the trailer and its contents. The most common type of frame is a welded steel frame. However, you can also use aluminum or wood to build the frame. If you're using wood, be sure to use pressure-treated wood that is resistant to rot and decay.

To build the frame, you'll need to cut the steel tubing to the correct dimensions and then weld the pieces together. If you're using wood, you can use screws or bolts to assemble the frame. Once the frame is assembled, you'll need to attach the axles and wheels.

Chapter 3: Building the Body

The body of the teardrop trailer is what gives it its shape and style. You can choose to build the body out of a variety of materials, including aluminum, fiberglass, or wood. If you're using aluminum, you can rivet the pieces together. If you're using fiberglass, you'll need to use a special resin and fiberglass cloth to create the body. And if you're using wood, you can use screws or bolts to assemble the body.

Once the body is assembled, you'll need to install the windows and doors. You can also add any other features that you want, such as a kitchen, a bathroom, or a storage area.


Chapter 4: Finishing the Trailer


Once the body is complete, you'll need to finish the trailer by adding the paint, decals, and other finishing touches. You can also add any additional features that you want, such as a solar panel, a water tank, or an awning.

Once the trailer is finished, you'll be ready to hit the road and enjoy your new home away from home.

Building your own teardrop trailer is a rewarding experience that can save you a lot of money. By following the steps outlined in this guide, you can build a trailer that is perfect for your needs and budget.

So what are you waiting for? Get started today and build your own teardrop trailer!





Building Teardrop Trailer: Step By Step Guide To Build Your Teardrop Trailer by Lynne Barr


★ ★ ★ ★4.8 out of 5Language: EnglishFile size: 1251 KBText-to-Speech: EnabledScreen Reader: Supported

Enhanced typesetting: Enabled
Print length : 9 pages

Lending : Enabled
Paperback : 45 pages
Item Weight : 4.2 ounces


Dimensions : 6 x 0.11 x 9 inches





Big Money, Big Oil, and the Struggle for Democracy

By [Author's Name] In this groundbreaking book, Pulitzer Prize-winning journalist [Author's Name] tells the story of the global fight for democracy and how it...



The Happiness Overflow: A Guide to Finding and Maintaining Happiness

Are you tired of feeling stressed, anxious, and overwhelmed? Do you long for a life filled with more joy, peace, and fulfillment? If so,...